Catalysed Prototropic Rearrangements. Part $3.^{1}$ Metal Carbonyl-catalysed Isomerization of *N*-Allylsulphonamides to *N*-Prop-2-enyl and *N*-Propylidene Derivatives

By André J. Hubert,* Alain Feron, Geneviève Goebbels, Roger Warin, and Philippe Teyssié, Laboratory of Macromolecular Chemistry and Organic Catalysis, Université de Liège, Sart Tilman, 4000 Liège, Belgium

N-Allylsulphonamides (4) are readily isomerized in the presence of pentacarbonyliron upon irradiation by u.v. light. *N*-Prop-2-enyl derivatives (5) are obtained, and further isomerization under suitable conditions leads to *N*-propylidenesulphonamides (6). The last reaction proceeds by a specific 1,3-proton migration involving an N-H group as shown by isotopic labelling experiments.

IN Part 2¹ we reported on the high efficiency of Asinger and Fell's procedure for the isomerization of N-allylamides (1) to N-prop-1-enylamides (2). We have now extended the reaction to N-allylsulphonamides. To date, isomerization of N-allylamides (1) stopped after formation of the corresponding enamides (2); further isomerization to the imides (3) had not been observed under these conditions. Thermal equilibrium between some particular imines and the corresponding enamines is a well documented phenomenon,^{2,3} but to our knowledge transition metal catalysis had not yet been applied to such a reaction.

$$\begin{array}{c} O \\ II \\ R^{1}CNR^{2}CH_{2}CH=CH_{2} \longrightarrow R^{1}-C-NR^{2}CH=CH-CH_{3} \\ (1) \\ (1) \\ R^{1}CN=CH-CHR^{2}CH_{3} \\ (3) \end{array}$$

$$R^2 = H$$
 or $CH_2 - CH = CH_2$

RESULTS

The Solvent.—The solvent plays a determinant role in this reaction as shown by experiments performed in benzene, acetone, or methanol. As reported earlier,¹ the reaction was run under argon because of the high sensitivity of the catalytic species to oxygen; isomerization was followed by n.m.r. spectroscopy (see Experimental section). N-Allylbenzenesulphonamide (4a) and N-allyltoluene-p-sulphonamide (4b) were readily isomerised to the corresponding propenyl derivatives (5a and b) in benzene or acetone as solvent. Typical curves for N-allylbenzenesulphonamide are shown in Figure 1 (curves a and b). Not only was the

¹ Part 2, A. J. Hubert, Ph. Moniotte, G. Goebbels, R. Warin, and Ph. Teyssié, J.C.S. Perkin II, 1973, 1954.

rate of the reaction much higher in benzene than in acetone, but the curves have a rather different shape as an induction period was detected in the latter case.

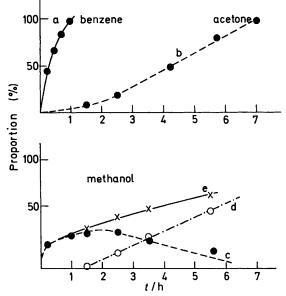


FIGURE 1 Isomerization of N-allylbenzenesulphonamide (4a) at 20° in the presence of 10% $Fe(CO)_5$ and u.v. light: \bullet , (5a); O, (6a); \times , sum of isomerized material

For reactions in methanol, a second migration of the double bond took place leading to the formation of an *N*-sulphonylimine which was detected by n.m.r. spectroscopy. A typical pattern is shown in Figure 1 (curves c and d).

When the isomerization of the methanesulphonamide (4c) was studied in $[{}^{2}H_{4}]$ methanol, the reaction proceeded as

² G. O. Dudek and R. H. Holm, J. Amer. Chem. Soc., 1962, 84, 2691.

^a J. Dabrowski and J. Terpinski, *Tetrahedron Letters*, 1965, 1363.

for the aromatic sulphonamides (4a and b), and the imine (6c) was formed (Figure 2). Moreover the rate of formation of both products (5) and (6) was practically the same for all the investigated sulphonamides (4a—c) in methanol [Figure 1 (curves c and d), see also Figure 2 (curves f and g)].

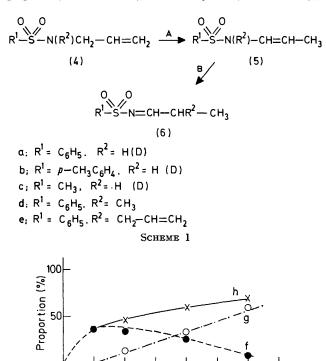


FIGURE 2 Isomerization of N-allylmethanesulphonamide (4c) at 20° in methanol in the presence of 10% Fe(CO)₅ and u.v. light: \bigcirc (5c); \bigcirc , (6c); \times , sum of isomerized material.

4

6

ፍ

2

Isotopic Labelling.—In $[{}^{2}H_{4}]$ methanol, exchange between the NH group and OD takes place readily and the sulphonamides (4a—c; $R^{2} = D$) are formed.

When isomerization B takes place, it is therefore possible to localize the deuterium in the resulting imine (6; $R^2 = D$). In fact, no incorporation of deuterium into the propenyl group of (5) occurs during migration A whereas deuterium is found on C_{β} of the propylidene group of the imine (6; $R^2 = D$) after migration B in $[{}^{2}H_{4}]$ methanol.

In fact, H_β gives a complex signal centred at δ 1.5 in $[^{2}H_{4}]$ methanol. This results from the superposition of a doublet of doublets from the y-methyl group of the propenyl derivative (5) still present in the solution with the expected signals. The methyl group of (6) absorbs as a doublet $(^{3}J 7 \text{ Hz})$ at $\delta 0.74$. The α -H signal appears as a doublet $(^{3}$ [6.2 Hz) at δ 4.39. However, a triplet at δ 4.38 shrouded by this doublet is still detected and originates from spinspin (${}^{3}J$ 6.0 Hz) coupling of α -H with β -CH₂ (isotopic impurity). An isomerization experiment in $[{}^{1}H_{4}]$ methanol supports this interpretation as the triplet at δ 4.38 is observed exclusively. The localization of the deuterium atom on β -C is therefore conclusively established by the observation that the expected triplet (which is effectively observed in the absence of deuterium) is changed into a doublet for reactions in the deuteriated solvent.

⁴ E. Koerner von Gustorf and F. W. Grevels, Fortschr. Chem. Forsch., 1969, 13, 366.

The double migration is observed exclusively in methanol and not in solvents without hydroxy-groups.

Products.—Attempts to isolate the pure enamides (5a—c) as well as the imines (6a—c) failed up to now; benzamide and propanol were the sole products observed. Isolation of (5a), however, seems possible by assuring the exclusion of water (see Experimental section).

When the sulphonamido-group is disubstituted [e.g. (4d)], isomerization A of the allyl to the propenyl group took place readily, but further isomerization to the imine is unlikely as an alkyl group is required to migrate. In fact the reaction stopped at the propenyl stage (after 150 min) and was practically quantitative as shown by n.m.r. spectroscopy. The signals of the CH₂=CH group (δ 4.8 and 5.2) disappeared and were replaced by absorptions for a CH₃-CH=CH=N function which appears as an AMX₃ system with coupling constants consistent with the *trans*-isomer (J_{AM} 14 Hz) (see Experimental section). In this case, it was possible to isolate the pure enamide (5d) by t.l.c. by contrast with the above examples.

When $\mathbb{R}^2 = \text{allyl}$ [(4e)] the reaction proceeded very sluggishly; only 20% conversion was observed after irradiation for 15 h. The monopropenyl derivative (5e) is therefore probably the main product.

Geometrical Isomerism.—The cis: trans ratio for the propenylsulphonamides (5a and b) was 30:70 when the toluene-p-sulphonamide (4b) was isomerised in the presence of much pentacarbonyliron (amide: catalyst = 2:1) whereas a 40:60 ratio was found for the benzenesulphonamide (4a). This cis: trans ratio could be estimated by n.m.r. spectroscopy from signals typical of an olefinic proton vicinal to a methyl group: the cis- and trans-isomers absorb respectively at δ 4.99 ($J_{cis} = J_{=CHCH_s} \simeq 7$ Hz) and 4.62 (J_{trans} 13.5, $J_{=CHCH_s}$ 7 Hz) as doublets of doublets in [²H₆]acetone. Surprisingly, N-allyl-N-methylbenzenesulphonamide (4d) gave exclusively the trans-isomer (5d).

Oxidation State of the Sulphur Atom.—The isomerization is specific for sulphonamides as neither diallyl sulphide nor N-allylbenzenesulphinamide react under these conditions. Sulphur in a low valence state seems to inhibit isomerization probably by stronger co-ordination of the functional group with the catalytic centre.

Catalytic Species.—As opposed to allyl ethers,⁴ the sulphonamides do not show well defined complexes with pentacarboxyliron by n.m.r. spectroscopy. Some weak, ill resolved signals are however detected in the δ 2.4—3.0 region in benzene or acetone and they may possibly be attributed to such complexes. On working with a 2:1 mixture of N-allyltoluene-p-sulphonamide and pentacarbonyliron in [²H₄]methanol, we also observed a modification of the signal of the aromatic protons at the end of the reaction; this can be attributed to the formation of an iron complex with the product.

DISCUSSION

N-Allylsulphonamides are not isomerized in the presence of bases. However, we have shown ¹ that transition metal catalysis can be applied successfully to the isomerization of various amides. We have now observed the formation of unsaturated sulphonamides in high yield by applying the Asinger procedure to the isomerization of N-allylsulphonamides. The mechanism generally accepted for such olefin isomerizations consists in the co-ordination of the substrate with formation of a

 π -complex such as Fe(CO)₄(alkene).⁴ Recent studies ⁵ postulate a further transformation of the complex to Fe(CO)₃(alkene)₂ which would be the precursor of a hydrido- π -allyl intermediate. This mechanism leads to a 1,3 hydrogen shift. We clearly observed the formation of a π -complex in the case of allyl ethers,⁶ but spectroscopic methods were unable to detect unambiguously catalytic intermediates in the case of amides. This may be related to competitive co-ordination of the sulphonamido-group and the olefinic system to the metal which prevents detection of well characterized intermediates.

Better information on the mechanism came from isotopic labelling experiments. Isomerization of sulphonamides (4; $R^2 = D$) to the imines (6; $R^2 = D$) in $[^{2}H_{4}]$ methanol leads to *specific* incorporation of a deuterium atom in the β -position of the propylidene group. This observation is best explained by assuming a 1,3-shift of deuterium from N to β -C. Moreover this result allows rejection of a 1,2 addition-elimination mechanism as no deuterium exchange takes place on α -C and no incorporation of deuterium is observed during step A of Scheme 1.

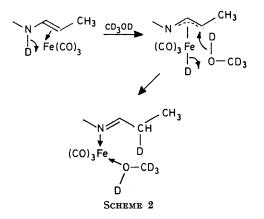
A concerted 1,3-shift cannot be distinguished from a π - π -allyl mechanism by the isotopic labelling experiments. In fact, such specific 1,3 migrations are generally explained by postulating π -allyl type intermediates ⁵⁻⁷ and according to Whitesides and Nerlan⁷ there is no necessity to postulate any signatropic migration of hydrogen as the results are explicable in terms of known intermediates. Moreover the absence of incorporation of deuterium in the propenyl compounds (5) during step A when the reaction is run in $[{}^{2}H_{4}]$ methanol requires intramolecular migration of hydrogen within the co-ordination sphere of the metal without any H-D exchange from the intermediate π -allyl complex. This suggests a concerted mechanism.* Therefore. our results may be explained by Wrighton's mechanism as far as step A and possibly step B are concerned but the formation of a hydrido- π -allyl intermediate does not seem conclusively established. Moreover, the mechanism must account for the observed solvent effects as reaction B is unambiguously observed only in hydroxylated solvents (CD₃OD, CH₃OH). We therefore propose Scheme 2 which implies the participation of solvent at the catalytic centre. Scheme 2 explains the selective migration of deuterium onto β -C and takes account of the solvent requirement for the process.

The influence of the solvent on the rate of the overall isomerization process (Figure 2) can be best explained by competition between the solvent and the substrate for the catalytic centre. Acetone and methanol would be more effective than benzene. Moreover, the rate of

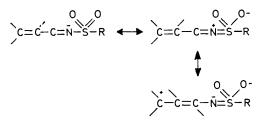
⁵ M. A. Schroeder and M. S. Wrighton, J. Amer. Chem. Soc., 1976, 98, 551 and references therein.

formation of the catalytic species decreases in acetone as shown by the induction period (Figure 2).

At first it might seem unexpected that imines (6) are formed from the enamides (5), as it is established that a sulphonyl group destabilizes a double bond by its inductive effect.⁸ It must be realized however that,



besides some shielding of the inductive effect of the sulphonyl group due to the nitrogen atom, the presence of the electron pair on the nitrogen atom is an additional factor which helps to stabilize the conjugated isomer (6) by the contribution of mesomeric forms which are not possible with a C=C double bond directly connected to the sulphonyl group.



Conclusions.-Isomerization of N-allylsulphonamides exposure to the Fe(CO)₅-u.v. light system gives, besides the usual propenyl derivatives, the formation of iminosulphonamides. The first process is observed in benzene or acetone as solvent whereas the second reaction takes place exclusively in methanol. The use of isotopic labelling shows that the second step corresponds to a 1,3 hydrogen shift from the amine-group of the propenyl derivative which is an intermediate for the formation of (6). This result agrees with the usual π - π -allyl mechanism (though a concerted 1,3 shift mechanism explains some of the observations). From the preparative point of view, the formation of the olefins (5) in good yield leads to the availability of the ene-sulphonamides as intermediates in organic synthesis. However, the great difficulties encountered during purification shows that they should be used in situ.

⁶ A. J. Hubert, A. Georis, R. Warin, and Ph. Teyssié, J.C.S. Perkin II, 1972, 366.

^{*} Note added in proof: H-D exchange seems to be a relatively slow process in hydrido- π -allyl complexes. The absence of isotopic exchange therefore does not constitute evidence in favour of a concerted process (J. A. Osborn, personal communication).

⁷ T. H. Whitesides and J. P. Neilan, J. Amer. Chem. Soc., 1976, 98, 63.

⁸ D. Cram, 'Fundamentals of Carbanion Chemistry,' Academic Press, New York, 1965, p. 203.

EXPERIMENTAL

Starting Materials.—Sulphonamides were prepared from the corresponding acid chlorides and amines by classical procedures.⁹ N-Allyl-N-methylbenzenesulphonamide was prepared by methylation of N-allylbenzenesulphonamide with methyl iodide in the presence of base.

Technique of Isomerization.—The isomerizations were performed at 20 °C, as previously reported.^{1,6} In some cases, $[^{2}H_{6}]$ acetone was used instead of $[^{2}H_{6}]$ benzene or of a sample of isomerized material; it was identified as the corresponding N-propenylamide by n.m.r. spectroscopy. However, starting material was still present in the compound, and the mixture was not suitable for elemental analysis.

Isomerization of compounds (4b, c, and e). The isomerizations were performed as above, but the compounds were identified by n.m.r. spectroscopy only which shows practically transformation in benzene or acetone as solvent.

Physical data for allylsulphonamides (4) and propenylsulphonamides (5)

	B.p. (°C)	М.р.	Yield		Found (%)			Calculated (%)		
Compound	[p/mmHg]	(°C)	(%)	Formula	Ċ	H	N	^C C	н	N
(4a)	110 [0.001]	38	71	C ₉ H ₁₁ NO ₉ S	54.9	5.5	7.3	54.8	5.6	7.1
(4b)		62	80	$C_{10}H_{13}NO_2S$	57.0	6.2	6.5	56.8	6.2	6.6
(4c)	100 [0.01]		73	C4H,NO2S	34.9	7.1	11.5	35.5	6.7	10.4
(4d)	120 [0.001]		64	C ₁₀ H ₁₃ NO ₂ S	56.8	6.1	6.8	56.8	6.2	6.6
(4e)	138 [0.001]		70	$C_{12}H_{15}NO_2$	61.0	6.5	6.0	60.8	6.3	5.9
(5d)			a	C ₁₀ H ₁₈ NO ₂ S	56.8	6.2	6.5	56.8	6.2	6.6
	• Isolated by t l c. Quantitative yield as shown by n m r. spectroscopy									

Isolated by t.l.c. Quantitative yield as shown by n.m.r. spectroscopy.

 $[{}^{2}H_{4}]$ methanol. The course of the reaction was followed by n.m.r. spectroscopy by monitoring the characteristic absorptions of the allyl, propenyl, and propylidene groups. As shown in Figures 1 and 2, the yields of isomerization product are practically quantitative in most cases at least as far as step A is concerned in benzene or acetone as solvent. Isolation is generally not possible except in the case of (4d) (see below).

Isolation of the Isomerization Products.—Isomerization of compound (4a). This reaction was carried out in benzene (0.5 ml) in the presence of 5 mol % Fe(CO)₅ [relative to the substrate (100 mg)] by cooling at 15 °C with exposure to Pyrex-filtered u.v. irradiation, and was followed by n.m.r. spectroscopy. The solution of the isomerized material was filtered in air to separate the precipitate of Fe₂(CO)₉. The solution slowly deposited crystals which were identified as benzamide. The solution also contains propanol which was identified by g.l.c. on a Porapak column at 100 °C. T.l.c. performed on a silica gel plate thoroughly dried at 110 °C, working in a dry atmosphere and using carefully dried solvents (benzene-ether 75: 25) allowed the isolation

• A. Vogel, 'Practical Organic Chemistry,' Longman, London, 1958, 653.

Isomerization of compound (4d). The isomerization was carried out in benzene as above but the filtered solution was stable in air and no amide nor propanol were formed. The isomerized material (quantitative transformation as shown by n.m.r. spectroscopy) was separated from the catalyst by preparative t.l.c. on silica gel as in the previous example. The isomerized material was collected as a slightly yellowish oil and was identified as the *trans*-propenylsulphonamide (5d) by n.m.r. spectroscopy, δ (C₆D₆) 6.71 (dd, α -H), 4.28 (6 ill-defined peaks, β -H), 2.45 (NMe), and 1.32 (dd, γ -H₃). The propenyl group appears as an AMX₃ system ($J_{\rm AM}$ 14, $J_{\rm AX}$ 1, $J_{\rm MX}$ 6.8 Hz), m/e 211 (M^+) 211.

Isomerization of compound (4f). As this compound could be only partially isomerized (20% conversion at most), the formation of propenyl groups was only detected by n.m.r. spectroscopy.

Attempted isolation of compound (6a). Any attempt to isolate (6a) by preparative t.l.c. led to a mixture of benzenesulphonamide and enamide (5a), together with some (6a) as demonstrated by n.m.r. spectroscopy and t.l.c. Obviously this compound is very readily hydrolysed during purification on silica gel.

[5/2278 Received, 21st November, 1975]